

LT20JE

Telescopic Boom Lifts-Electric

Safe and Reliable

- High quality tilt and weight sensor, for safe and reliable operation;
- Modern electronic control system to provide security and safety;
- The protection level of components of the whole machine is above IP65

Intelligent and efficient

- The turntable rotation 360° continuously with compact tail, suitable for narrow space operation
- Combine calibration with intelligent and efficient system;
- Oscillating axles as standard;
- Four wheel strong AC electric drive, climbing capacity up to 45%, strong trafficability;
- High-power charger, large-capacity power battery, fast charging, ultra-long endurance.

Energy saving and comfort

- Smooth descent on all booms;
- Automatic deceleration at the action limit position, stable action, proportionate control;
- ECU control ensures optimize battery usage.

■ Green and environmental protection

- Pure electric power, low use and maintenance cost, high return on investment:
- Green and environmental protection, no emission, low noise, meet indoor and outdoor working conditions.

■ Standard configuration

- · Platform work lights
- · Working strobe lamp
- · Load Sensing System
- · Electro hydraulic proportional control
- · Automatic brake system
- · Tilt protection system
- · Telematics-BOX

- · Electric emergency descent system
- · Manual emergency descent system
- · Emergency stop system
- · Anti entrapment device
- · Remote fault diagnosis system
- · Overload protection
- · Efficient alarm warnings



We reserve the right to change the plan and parameters without informing the users as Liugong products are constantly updated and improved.

The product configuration and appearance in the photo are different from the actual model which should be subject to the actual product.

Liugong series logo in this brochure is a registered trademark of Guangxi Liugong Group Company, which has been legally authorized to use by us. Others are not allowed to use it without authorization.

www.liugong-europe.com

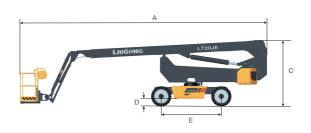
LT20JE >>>



Main Parameters

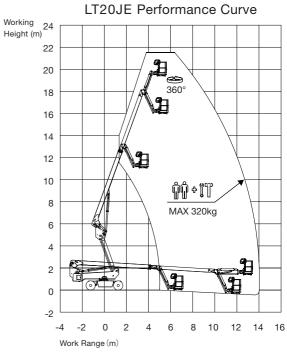
Item	Unit	LT20JE
	Size	
Max.Working Height	m	21.5
Max.Platform Height	m	19.5
Max.Operating Range	m	14
A-Overall Length (Stowed)	m	10.2
B-Overall Width (Stowed)	m	2.42
C-Overall Height (Stowed)	m	2.75
Overall Length (Transport)	m	10.2
Overall Width (Transport)	m	2.29
Overall Height (Transport)	m	2.67
Platform Size (L×W×H)	m	1.83 × 0.76 × 1.1
Turntable Tailswing (Stowed/Raised)	m	1.95/1.55
D-Ground learance	m	0.31
E-Wheelbase	m	2.5
Turning Radius (Inside/Outside)	m	2.4 / 5.5
Tyres	/	33×12-20 (Solid off-road tyre)

·			
Performance			
Platform Load (Unrestricted)	kg	320	
Max. Platform Occupants	/	2	
Gradeability	/	45%	
Travel Speed (Stowed)	km/h	5	
Travel Speed (Raised)	km/h	1	
Max.Working Slope	/	X-5° / Y-5°	
Turret Rotation	/	360° Continuous	
Platform Rotation	/	±90°	
Jib Movement	/	-65° ~ +70°	
Drive Steering Type	/	4 WD × 2 WS	
	Weight		
Overall Weight	kg	9,500	
Power			
Battery (Lithium)	/	48 V / 460 Ah	
Charger	/	48 V / 60 A	
Driving Motor	/	32 VAC / 3.3 kW	
Lifting Motor	/	31 VAC / 10 kW	
Hydraulic Tank	L	93	





Unit: m





LA20JE

Articulating Boom Lifts-Electric

■ Safe and Reliable

■ High quality tilt and weight sensor, for safe and

■ Modern electronic control system to provide security

■ The protection level of components of the whole machine is above IP65

■ Intelligent and efficient

■ The turntable rotation 360° continuously with compact tail, suitable for narrow space operation

- Combine calibration with intelligent and efficient system;
- Oscillating axles as standard;
- Four wheel strong AC electric drive, climbing capacity up to 45%, strong trafficability;
- High-power charger, large-capacity power battery, fast charging, ultra-long endurance.

Energy saving and comfort

- Smooth descent on all booms;
- Automatic deceleration at the action limit position, stable action, proportionate control;
- ECU control ensures optimize battery usage.

■ Green and environmental protection

- Pure electric power, low use and maintenance cost, high return on investment:
- Green and environmental protection, no emission, low noise, meet indoor and outdoor working conditions.

■ Standard configuration

- · Platform work lights
- · Working strobe lamp
- · Load Sensing System
- · Electro hydraulic proportional control
- · Automatic brake system
- · Tilt protection system
- · Telematics-BOX

- · Electric emergency descent system
- · Manual emergency descent system
- · Emergency stop system
- · Anti entrapment device
- · Remote fault diagnosis system
- · Overload protection
- · Efficient alarm warnings





LiuGong Machinery Europe B.V. P.J. Oudweg 4 1314 CH Almere The Netherlands Mail: info@liugong-europe.com

www.liugong-europe.com

We reserve the right to change the plan and parameters without informing the users as Liugong products are constantly updated and improved.

The product configuration and appearance in the photo are different from the actual model which should be subject to the actual product.

Liugong series logo in this brochure is a registered trademark of Guangxi Liugong Group Company, which has been legally authorized to use by us. Others are not allowed to use it without authorization.


LA20JE>>>




Hydraulic Tank

Main Parameters

Maiii I arai				
Item	Unit	LA20JE		
	Size			
Max.Working Height	m	22.2		
Max.Platform Height	m	20.2		
Max.Operating Range	m	13.2		
A-Overall Length (Stowed)	m	8.87		
B-Overall Width (Stowed)	m	2.42		
C-Overall Height (Stowed)	m	2.32		
Overall Length (Transport)	m	8.87		
Overall Width (Transport)	m	2.29		
Overall Height (Transport)	m	2.2		
Platform Size (L×W×H)	m	1.8 × 0.76 × 1.1		
Turntable Tailswing	m	0.72		
D-Ground learance	m	0.31		
E-Wheelbase	m	2.5		
Turning Radius (Inside/Outside)	m	2.4 / 5.5		
Tyres	/	33 × 12 - 20 (Solid off-road tyre)		
Maximum crossing height	m	8.3		
	Performance			
Platform Load (Unrestricted)	kg	260		
Max. Platform Occupants	/	2		
Gradeability	/	45%		
Travel Speed (Stowed)	km/h	5		
Travel Speed (Raised)	km/h	0.6		
Max.Working Slope	/	X-5° / Y-5°		
Turret Rotation	/	360° Continuous		
Platform Rotation	/	±90°		
Jib Movement	/	-65° ~ +70°		
Drive Steering Type	/	4 WD × 2 WS		
	Weight			
Overall Weight	kg	9,500		
	Power			
Battery (Lithium)	/	48 V / 460 Ah		
Charger	/	48 V / 60 A		
Driving Motor	/	32 VAC / 3.3 kW		
Lifting Motor	/	32 VAC / 10 kW		





Unit: m



LA20JE Performance Curve MAX 260kg -4 -2 10 12 14 16 Work Range (m)



LT26JE

Telescopic Boom Lifts-Electric

Safe and Reliable

- High quality tilt and weight sensor, for safe and reliable operation;
- Modern electronic control system to provide security and safety;
- The protection level of components of the whole machine is above IP65

Intelligent and efficient

- The turntable rotation 360° continuously with compact tail, suitable for narrow space operation
- Combine calibration with intelligent and efficient system;
- Oscillating axles as standard;
- Four wheel strong AC electric drive, climbing capacity up to 45%, strong trafficability;
- High-power charger, large-capacity power battery, fast charging, ultra-long endurance.

Energy saving and comfort

- Smooth descent on all booms;
- Automatic deceleration at the action limit position, stable action, proportionate control;
- ECU control ensures optimize battery usage.

▼ Green and environmental protection

- Pure electric power, low use and maintenance cost, high return on investment;
- Green and environmental protection, no emission, low noise, meet indoor and outdoor working conditions.

Standard configuration

- · Platform work lights
- · Working strobe lamp
- · Load Sensing System
- · Electro hydraulic proportional control
- · Automatic brake system
- · Tilt protection system
- · Telematics-BOX

- · Electric emergency descent system
- · Manual emergency descent system
- · Emergency stop system
- · Anti entrapment device
- · Remote fault diagnosis system
- · Overload protection
- · Efficient alarm warnings





LiuGong Machinery Europe B.V. P.J. Oudweg 4 1314 CH Almere The Netherlands Mail: info@liugong-europe.com

www.liugong-europe.com

We reserve the right to change the plan and parameters without informing the users as Liugong products are constantly updated and improved.

The product configuration and appearance in the photo are different from the actual model which should be subject to the actual product.

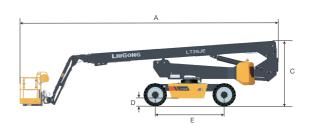
Liugong series logo in this brochure is a registered trademark of Guangxi Liugong Group Company, which has been legally authorized to use by us. Others are not allowed to use it without authorization.


LT26JE >>>



Main Parameters

Item	Unit	LT26JE	
Size			
Max.Working Height	m	28.1	
Max.Platform Height	m	26.1	
Max.Operating Range	m	19.88	
A-Overall Length (Stowed)	m	11.03	
B-Overall Width (Stowed)	m	2.44	
C-Overall Height (Stowed)	m	2.88	
Overall Length (Transport)	m	11.31	
Overall Width (Transport)	m	2.28	
Overall Height (Transport)	m	2.68	
Platform Size (L×W×H)	m	2.4 × 0.9 × 1.1	
Turntable Tailswing (Stowed/Raised)	m	2.6/1.6	
D-Ground learance	m	0.3	
E-Wheelbase	m	3	
Turning Radius (Inside/Outside)	m	3.5 / 6.8	
Tyres	/	385 / 65 - 24 (Solid off-road tyre)	





Unit: m

Per	for	ma	nc	e

Platform Load (Unrestricted)	kg	300 / 454	
Max. Platform Occupants	/	2	
Gradeability	/	45%	
Travel Speed (Stowed)	km/h	5	
Travel Speed (Raised)	km/h	1	
Max.Working Slope	/	X-5° / Y-5°	
Turret Rotation	/	360° Continuous	
Platform Rotation	/	±90°	
Jib Movement	/	-65° ~ +70°	
Drive Steering Type	/	4 WD × 2 WS	
Weight			
Overall Weight	kg	15,000	
Power			
Battery (Lithium)	/	83.2 V / 460 Ah	
Charger	/	80 V / 80 A	
Driving Motor	/	52 VAC / 5.2 kW	
Lifting Motor	/	52 VAC / 30 kW	
Hydraulic Tank	L	140	

LT26JE Performance Curve

